
ISSN: 2423-8112





Entomological Society of Iran

Resaerch Article

https://doi.org/10.52547/jibs.9.3.559

https://zoobank.org/urn:lsid:zoobank.org:4A2C01D9-BE83-4945-890D-65E8B51F3DEE

New records of two noctuid species (Lepidoptera, Noctuidae) from Iran

Melika Moghadaszadeh Kermani

Department of Plant Protection, Faculty of Agriculture, Shahid Bahonar University of Kerman, Kerman, Iran.

Melika.mkermani@agr.uk.ac.ir

https://orcid.org/0009-0002-5290-5744

Pedram Poorshabanan

Department of Plant Protection, Faculty of Agriculture, Shahid Bahonar University of Kerman, Kerman, Iran. pm.poorshabanan@gmail.com

bhttps://orcid.org/0000-0001-5252-2204

Ehsan Dehlaghi

Department of Entomology, Faculty of Agriculture, Arak Branch, Islamic Azad University, Arak, Iran.

∠ e_dehlaghi@yahoo.com https://orcid.org/0009-0002-2124-7195

Asghar Shirvani

Reza Vafaei Shoushtari

Department of Entomology, Faculty of Agriculture, Arak Branch, Islamic Azad University, Arak, Iran.

Orius131@yahoo.com https://orcid.org/0000-0001-9436-1955

ABSTRACT. The biodiversity of the Noctuidae, an economically important family of Noctuoidea which include major crop pests, is becoming well-identified nowadays in Iran due to the increased number of faunal expeditions. The two large subfamilies of Noctuidae namely Xyleninae Guenée, 1837 and Noctuinae Latreille, 1809 comprise the majority of Iran's noctuid moth fauna. Two species, *Leucochlaena hoerhammeri* (Wagner, 1931) and *Dichagyris* (*Stenosomides*) *mansoura* (Chrétien, 1911) members of Xyleninae and Noctuinae subfamilies, respectively, are recorded from Iran for the first time. This is also the first record of the subgenus *Stenosomides* Strand, 1942 from Iran. Both the external and genital characteristics of the newly recorded species are presented together with illustrations of the adults and their genitalia.

Key words: Dichagyris, distribution, fauna, Leucochlaena, taxonomy

Received: 17 April, 2023

Accepted: 24 May, 2023

Published: 29 May, 2023

Subject Editor: Mehdi Esfandiari

Citation: Moghadaszadeh Kermani, M., Poorshabanan, P., Dehlaghi, E., Shirvani, A. & Vafaei Shoushtari, R. (2023) New records of two noctuid species (Lepidoptera, Noctuidae) from Iran. *Journal of Insect Biodiversity and Systematics*, 9 (3), 559–566.

INTRODUCTION

The tribe Episemini Guenée, 1852 was treated by Ronkay et al. (2001) as a heterogeneous polyphyletic tribe consisting of two generic groups in the Hadeninae Guenée, 1837 subfamily. To define the monophyletic units, Fibiger and Lafontaine (2005) resurrected the subfamily Xyleninae Guenée, 1837 and placed Episemini, within. This tribe includes ten genera tentatively divided by Ronkay et al. (2001) into two groups, seven genera related to *Episema* Ochsenheimer, 1816 and three genera to *Ulochlaena* Lederer, 1857, all comprising autumnal and winter species inhabiting dry, warm and xeric biotopes. The members of the Palaearctic genus *Leucochlaena* Hampson, 1906, are known by their robust body

and sclerotized forewings and all its seven species and eight subspecies (Fibiger et al., 2011; Hacker, 2001; Ronkay et al., 2001; Rajaei et al., 2023) are classified into two subgenera, Leucochlaena Hampson, 1906 and Furcochlaena Ronkay, Yela & Hreblay, 2001. The subgenus Furcochlaena was established by Ronkay et al. (2001) and is characterised by the small species (e.g., Leucochlaena hoerhammeri (Wagner, 1931)) that are featured by the long uncus, the large penicular lobes, the short U-shaped vinculum, the strong corona, the simplified vesica, the short and broad ovipositor, the strongly sclerotized ductus bursae and the very small appendix bursae. The worldwide distributed subtribe Agrotina Rambur, 1848, with 10 genera is known for the widely distribute genus Agrotis Ochsenheimer, 1816. Another important genus in this subtribe is Dichagyris Lederer, 1875 which includes seven subgenera, three out of them are distributed in the Palaearctic namely Albocosta Fibiger & Lafontaine, 1997, Stenosomides Strand, 1942 and Dichagyris, and the remaining four occur merely in North America including Loxagrotis McDunnough, 1929, Pseudorichia Lafontaine, 2004, Pseudorthosia Grote, 1874 and Mesembragrotis Benjamin, 1927. The subgenus Stenosomides is mainly characterised, in the male genitalia, by the cucullus that lacks corona, the thick and enlarged clasper, the lack of ampulla, a spiraled vesica with a small sub-basal diverticulum which bears a slender apical cornutus. Members of the subgenus Stenosomides inhabit open steppes and semi-mountainous biotopes covered with low vegetation and fly from August to October. Hitherto, this subgenus contains two known species in the Palaearctic, D. spissilinea (Staudinger, 1896) which occur in southern Ural, Siberia, Mongolia and Ulyasutay (Fibiger, 1990) and D. mansoura which is recorded, so far, from Morocco, Algeria, Tunisia and Libya (Fibiger, 1990; Hacker, 1990).

So far, one species with two subspecies of *Leucochlaena* (Ebert & Hacker, 2002; Rajaei et al., 2023) and 91 species and subspecies of the genus *Dichagyris* (Rajaei et al., 2023) are reported from Iran. This is the first record of a species belonging to the subgenus *Stenosomides* from Iran. *Leucochlaena hoerhammeri* and *Dichagyris* (*Stenosomides*) *mansoura* (Chrétien, 1911) belonging to Xyleninae and Noctuinae subfamilies, respectively, are recorded from Iran for the first time. Diagnostic characteristics of the species are provided and discussed along with illustrations of the adults and their genitalia.

MATERIAL AND METHODS

Moth specimens were collected using portable light traps (powered by 12-V batteries and 8-W black light UVB tubes) through the expeditions carried out in Markazi (in 2010) and Esfahan (in 2011) provinces. Geographic data of the collecting sites, including geographic coordinates and altitude, were recorded. The genitalia of the specimens were dissected, stained, and mounted following Fibiger (1990). Identifications, nomenclature and systematics of the species were made according to the related literature (Fibiger, 1990, 1997; Rajaei et al., 2023; Ronkay et al., 2001). Adults were photographed using a Canon digital camera (model Power Shot A710) and the photographs of the genitalia were taken by an Olympus SZH stereo-microscope with an Omax (18Mp) A35180U3 digital camera. The specimens are deposited in the Collection of Noctuidae, Department of Plant Protection, Shahid Bahonar University of Kerman, Iran.

RESULTS

Two newly recorded species are described and compared with their close relatives, their distribution and bionomics are given as well as illustrations of adults and their genitalia.

Taxonomic hierarchy
Class Insecta Linnaeus, 1785
Order Lepidoptera Linnaeus, 1785
Family Noctuidae Latreille, 1809
Subfamily Xyleninae Guenée, 1837
Tribus Episemini Guenée, 1852

Genus Leucochlaena Hampson, 1906

Subgenus Furcochlaena Ronkay, Yela & Hreblay, 2001

Leucochlaena (Furcochlaena) hoerhammeri (Wagner, 1931)

Heliophobus hoerhammeri Wagner, 1931, Internationale Entomologische Zeitschrift, 25:367, L.t.: Turkey, Akşehir.

Material examined. 1♂, Iran, Prov. Markazi, Saveh, 1444 m, 35°02'50"N 50°23'58"E, 27.IX.2010, leg. E. Dehlaghi, slide No. AS498m.

Diagnosis. The closest relative of *L. hoerhammeri* is *L. fallax* (Staudinger, 1870) recorded from Russia, Sarepta. *Leucochlaena hoerhammeri* differs, externally, from *L. fallax* by darker background, darker claviform stigma, slightly sinuous antemedial line, weak postmedial line, less prominent and poorly visible transverse lines of the hindwing, and paler ground color of hindwing. In the male genitalia, *L. hoerhammeri* differs from *L. fallax* by shorter, wider, subapically dilated valva, by a very strong costal lobe near cucullus and short wide harpe with strongly unequal arms and by the vesica bearing a strong thorn-like cornutus.

Identification (Fig. 1A). Male — Wingspan 30 mm., vesture of head, thorax and collar, dense, light brown with white tips of hairs, tegulae marked with whitish hairs. Antenna widely bipectinate, with rows of long fasciculate cilia on each segment. Head small, palpi well-developed with hairy segments, eyes globular. Forewing elongate with apex slightly pointed, ground color cloudy greyish brown. Costal margin brighter than ground color with some black spots. Black basal dash short, inner margin with a rather strong ochreous stripe. Ante and postmedial crosslines thin and whitish, antemedial line slightly curved, postmedial almost straight, median area darker than ground color, veins covered thickly with milky whitish scales. Noctuid maculation distinct and encircled with black, orbicular and reniform stigmata as ground color, claviform stigma darker, orbicular stigma elongated. Subterminal line marked by dark chevrons and lighter grey inner zone, terminal line interrupted, blackish. Cilia basally white, marked with brownish medial line, terminated with creamy white to light brown. Underside of forewing ash-grey, lighter basally. Hindwing white, marginal area suffused with golden scales. Terminal line light brown, cilia white.

Male genitalia (Figs 2A, 2B). Uncus long and thick, medially constricted, spatulate apically, tegumen broad and low, small penicular lobes present, valva strong, wide, stout, costal and ventral margins relatively parallel, costal margin sclerotized, with pointed triangular extension, clavus reduced, sacculus sclerotized, longer than wide, dorsal margin slightly protruded medially, harpe strong, bifurcate with unequally arms, outer one very long, widened, cucullus small, rounded, armed with strong corona, juxta sub-deltoidal with an apical processes, vinculum short, U-shaped. Aedeagus weakly sclerotized, carina elongate and heavily sclerotized, vesica very short with a strong thorn-like cornutus.

Bionomic. Univoltine species, adults of *L. hoerhammeri* fly from summer to autumn. It was collected from the xeric steppes and semi mountainous regions covered with shrubs and grasses. Adults come to artificial light, early stages and larval food plants are unknown as yet.

Distribution. Turkey, Azerbaijan (Gyulai & Ronkay, 1995), Iran (new record).

Subfamily Noctuinae Latreille, 1809 Tribus Agrotini Rambur, 1848

Subtribus Agrotina Rambur, 1848

Genus Dichagyris Lederer, 1857

Subgenus Stenosomides Strand, 1942

Dichagyris (Stenosomides) mansoura (Chrétien, 1911)

Agrotis mansoura Chrétien, 1911, Annales de la Société Entomologique de France, 79:498, L.t.: Tunisia, Gafsa.




Figure 1. Adult males. A. Leucochlaena hoerhammeri (Wagner, 1931); B. Dichagyris mansoura (Chrétien, 1911).

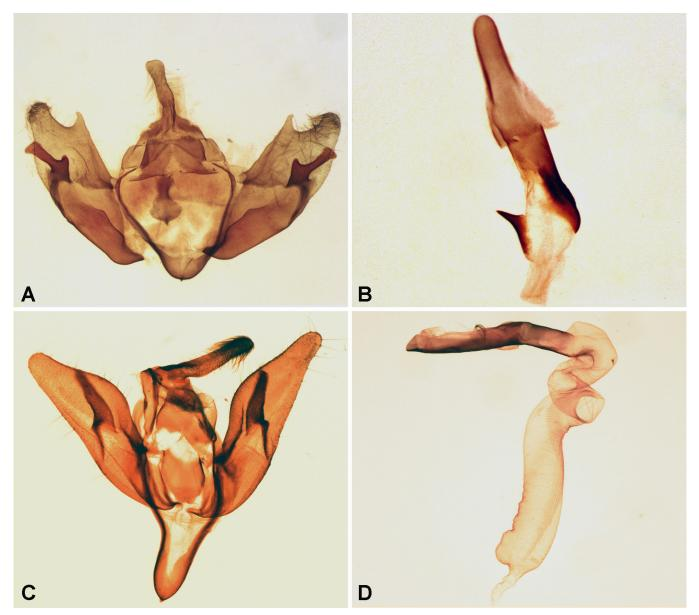


Figure 2. Male genitalia. **A-B.** *Leucochlaena hoerhammeri* (Wagner, 1931), **C-D.** *Dichagyris mansoura* (Chrétien, 1911); **A.** & **C.** Armature; **B.** & **D.** Aedeagus and everted vesica.

Material examined. 6♂♂, Iran, Esfahan, Damane, Korde Olia, 2363 m, 32°55'45"N 50°40'30"E, 10.IX.2011, leg. P. Poorshabanan, slide Nos. AS686m, AS688m, AS888m.

Diagnosis. The subgenus *Stenosomides* differs from its two other congeneric subgenera by the cucullus which lacks corona, the prominent clasper, the absence of ampulla, the hooked tip of the long, pubescent uncus, the triangular juxta and the spiraled vesica (Fibiger, 1993). *D. mansoura* differs from its close relative, *D. spissilinea* (Staudinger, 1869) externally by its brown greyish coloration and long black basal dash. In the male genitalia the very long vesica of *D. mansoura* is diagnostic.

Identification (Fig. 1B). Male — Wingspan 30–35 mm., pubescence of head, thorax and collar unicolorous, dark brown and blackish with white greyish tips of hairs. Antenna fasciculate with long cilia, head small, palpi well-developed, third segment long, hairy. Forewing ground color turbid gray, mixed with light brown, crosslines rather defuse, black basal dash elongated, noctuid maculation present, paler than ground color, somehow milky white to light brown, orbicular stigma ovoid, outlined with dark posteriorly, reniform and claviform stigmata encircled by dark brown, marginal area with veins covered by dark brown, terminal line fine, cilia irrorated by smoky grayish and white. Underside of wings dusty light brown. Hindwings creamy whitish, veins marginally covered with brown, terminal line dark brown, cilia sharp white. Underside of hindwings cloudy white.

Male genitalia (Figs 2C, 2D). Hairy uncus long, strong, and hooked. Valva broad, apically slightly pointed, costal area convex, ventrally almost straight, sacculus weakly sclerotized, clavus small, clasper very strong, slightly curved apically, cucullus small and corona absent, juxta heart-shaped and relatively sclerotized, saccus long and triangular. Aedeagus straight, hook-shaped processes of carina sclerotized, slightly curved, vesica very long, tubular, and helicoid in basal third, apically with small tubercle-like diverticulum, and two weak and small sub-basal cornuti present.

Bionomic. Univoltine late summer and early autumnal species, *D. mansoura* inhabits open biotopes and semi mountainous regions covered with shrubs and bushes. Adults come to artificial light, stunted plants are the reported larval food plants and the early stages were described by Chrétien (1911).

Distribution. Morocco, Algeria, Tunisia and Libya (Fibiger, 1990), Iran (new record).

DISCUSSION

The taxonomy of the genus Leucochlaena and its species is incomplete and doubtful and might be resolved by incorporating the molecular data from the forthcoming studies. For instance, the taxonomic interpretation of L. oditis is unresolved, moreover, there are examples of two described subspecies synchronically in different publications while their specimens have been collected from the same populations (e.g. from Greece: L. muscosa atika Ronkay, Yela & Hreblay, 2001 and L. muscosa hellenica Hacker & Fibiger, 2001; from Turkmenistan: L. muscosa turcomanica Ronkay, Yela & Hreblay, 2001 and L. muscosa centralasiae Hacker, 2001). In an attempt to make a monophyletic grouping, Ronkay et al. (2001) established the subgenus, Furcochlaena, for the L. fallax species group representing three species characterized by small, robust and hairy imagines, with thick abdomen and triangular forewings. The recorded species of the genus Leucochlaena inhabit open grasslands, semi-deserts and xeric steppes of different elevations up to 2000 m. from sea level with different grasses reported as their larval food plants. The species *L. hoerhammeri* has already been reported from two locations, Akşehir, Turkey (Wagner, 1931) where it is rare and flies in mid-September and Azerbaijan where it is not rare (Gyulai & Ronkay, 1995). So, based on our results, the third place in which this species inhabits, is Iran, Saveh, where one specimen was collected in late September. Revealing the distribution pattern of this species and based on the fact that the number of its collected specimens is few, it can be concluded that *L. hoerhammeri* is a stenochorous species as to its other congeners.

The taxonomy and classification of the large genus *Dichagyris* have been changing in the past three decades until reached a constant and widely accepted status. In the first three volumes of Noctuidae

Europaeae (Fibiger, 1990, 1993, 1997) the four currently Palaearctic subgenera of *Dichagyris* had been considered at the generic level including *Dichagyris*, *Yigoga* Nye, 1975, *Stenosomides* and *Albocosta* until when Fibiger and Lafontaine (2005) presented a review for the classification of Noctuoidea, initially proposed by Kitching & Rawlins (1998), and merged these subgenera to *Dichagyris*, a classification which is acceptable worldwide. The early stages of *D. spissilinea* and its food plants are unknown as yet whilst the early stages of *D. mansoura* have been described and the low plants reported as its larval food (Fibiger, 1990). Our findings on the fauna of Noctuidae reveal the great importance of biodiversity in Zagros and Alborz mountain chains (as demonstrated by the recent publications by Ahmadi et al. (2021) and Poorshabanan and Shirvani (2022), as a resource preserving life and genetic pool.

AUTHOR'S CONTRIBUTION

The authors confirm their contribution in the paper as follows: M. Moghadaszadeh: Preparing the description of the adults and genitalia, the bionomics and distribution data; P. Poorshabanan & E. Dehlaghi: Collecting and preparation of the specimens; A. Shirvani: Identification of the specimens; A. Shirvani & R.V. Shoushtari: preparation of the draft, corrections on the final contents of the manuscript and proofreading. All authors read and approved the final version of the manuscript.

FUNDING

The present study is financially supported by Shahid Bahonar University of Kerman, and Arak Branch, Islamic Azad University, Iran.

AVAILABILITY OF DATA AND MATERIAL

The specimens listed in this study are deposited in the Collection of Noctuidae, Department of Plant Protection, Shahid Bahonar University of Kerman, Iran and are available from the curator, upon request.

ETHICS APPROVAL AND CONSENT TO PARTICIPATE

Not applicable.

CONSENT FOR PUBLICATION

Not applicable.

CONFLICT OF INTERESTS

The authors declare that there is no conflict of interest regarding the publication of this paper.

ACKNOWLEDGMENTS

Our sincere thanks to Shahid Bahonar University of Kerman, and Arak Branch, Islamic Azad University for their financial support.

REFERENCES

Ahmadi, M., Esfandiari, M. & Shirvani, A. (2021) A study on Agrochola s. l. (Lep.: Noctuidae) of Iran with three new records. *Journal of Insect Biodiversity and Systematics*, 7 (3), 323–335. https://doi.org/10.52547/jibs.7.3.323

Chrétien, P. (1911) Contribution a la connaissance des Lepidopteres du Nord de l'Afrique. *Annales de la Société Entomologique de France*, 79, 497–531.

Ebert, G. & Hacker, H.H. (2002) Beitrag zur Fauna der Noctuidae des Iran: Verzeichnis der bestande im staatlichen Museum für Naturkunde Karlsruhe, taxonomische Bemerkungen und beschreibung neuer taxa. *Esperiana*, 9, 237–409.

Fibiger, M. (1990) Noctuinae I. Noctuidae Europaeae. Volume 1. Entomological Press, Sorø, Denmark. 208 p.

- Fibiger, M. (1993) Noctuinae II. Noctuidae Europaeae. Volume 2. Entomological Press, Sorø, Denmark. 230 p.
- Fibiger, M. (1997) Noctuinae III. Noctuidae Europaeae. Volume 3. Entomological Press, Sorø, Denmark. 418 p.
- Fibiger, M. & Lafontaine, J.D. (2005) A review of the higher classification of the Noctuoidea (Lepidoptera) with special reference to the Holarctic fauna. *Esperiana*, 11, 7–92.
- Fibiger, M., Yela, J.L., Zilli, A., Varga, Z., Ronkay, G. & Ronkay, L. (2011) Checklist of the quadrifid Noctuoidea of Europe. In: Witt, T.J. & Ronkay, L. (eds) *Lymantriinae and Arctiinae. Noctuidae Europaeae*, 13, Entomological Press, Sorø, Denmark, pp. 23–44.
- Gyulai, P. & Ronkay, L. (1995) New Noctuidae (Lepidoptera) species from West and Central Asia. *Folia Entomologica Hungarica*, 56, 27–35.
- Hacker, H. (1990) Die Noctuidae Vorderasiens (Lepidoptera). Systematische List mit einer Übersicht über die Verbreitung unter besondere Berücksichtigung der fauna der Türkei (einschließlich der Nachbargebiete Balkan, Südrußland, Westturkestan, Arabische Halbinsel, Ägypten). Neue Entomologische Nachrichten, 27, 1–707.
- Hacker, H. (2001) Fauna of the Nolidae and Noctuidae of the Levante with descriptions and taxonomic notes (Lepidoptera, Noctuoidea). Apendix: Revision of the genus *Clytie* HBN. *Esperiana*, 8, 7–398.
- Kitching, I.J. & Rawlins, J.E. (1998) The Noctuoidea. In: Kristensen, N.P. (eds) *Arthropoda: Insecta. Lepidoptera, Moths and Butterflies: Evolution, Systematic and Biogeography*. Handbuch der Zoologie/Handbook of Zoology. Berlin, Walter de Gruyter Band, pp. 389–394.
- Poorshabanan, P. & Shirvani, A. (2022) A catalogue of Orthosiini Guenée (Lepidoptera, Noctuidae, Hadeninae) of Iran, with a new species record. *Journal of Insect Biodiversity and Systematics*, 8 (4), 657–666. https://doi.org/10.52547/jibs.8.4.657
- Rajaei, H., Aarvik, L., Arnscheid, W.R., Baldizzone, G., Bartsch, D., Bengtsson, B.Å., Bidzilya, O., Buchner, P., Buchsbaum, U., Buszko, J. et al. (2023) Catalogue of the Lepidoptera of Iran. In: Rajaei, H. & Karsholt, O. (eds) Lepidoptera Iranica. *Integrative Systematics*, 6 (Special Issue), 121–459. https://doi.org/10.18476/2023.997558.7
- Ronkay, L., Yela, J.L. & Hreblay, M. (2001) *Hadeninae II. Noctuidae Europaeae*. Volume 5. Entomological Press, Sorø, Denmark. 452 p.
- Wagner, F. (1931) Neue Heteroceren aus Kleinasien. Internationale Entomologische Zeitschrift, 25, 367-371.

گزارش جدید دو گونه شب پره (Lepidoptera, Noctuidae) از ایران

ملیکا مقدس زاده کرمانی'، پدرام پورشبانان'، احسان دهلقی'، اصغر شیروانی'* و رضا وفایی شوشتری'

۱ بخش گیاهپزشکی، دانشکده کشاورزی، دانشگاه شهید باهنر کرمان
 ۲ گروه حشره شناسی، دانشکده کشاورزی، دانشگاه آزاد اسلامی واحد اراک، اراک، ایران

* یست الکترونیک نویسنده مسئول مکاتبه: Shirvani@uk.ac.ir

ا تاریخ دریافت: ۲۸ فروردین ۱۴۰۲ ا تاریخ پذیرش: ۰۳ خرداد ۱۴۰۲ ا تاریخ انتشار: ۸۰ خرداد ۱۴۰۲ ا

چکیده: امروزه به دلیل افزایش تحقیقات فونستیک مطالعه تنوع زیستی Noctuidae، خانوادهای که به دلیل وجود گونههای مهم آفت اهمیت اقتصادی دارد، به سمت شناسایی کامل تر پیش می رود. دو زیر خانواده بزرگ از Noctuinae Latreille, 1809 و Xyleninae Guenée, 1837 بخش عمدهای ایران را در بر می گیرند. دو گونه (Wagner, 1931) به ترتیب متعلق به زیر خانوادههای Xyleninae Guenée, 1837 و Xyleninae Guenée, 1837 و Xyleninae Guenée, 1837 به ترتیب متعلق به زیر خانوادههای Noctuinae Latreille, 1809 به ترتیب متعلق به زیر خانوادههای گزارش یک گونه متعلق به زیر جنس Noctuinae Latreille, 1809 برای اولین بار از ایران گزارش می شوند. همچنین این، اولین گزارش یک گونه متعلق به زیر جنس خارجی و دستگاه زادآوری دستگاه زادآوری این گونهها به همراه تصاویر مربوطه شرح و نشان داده شد.

واژگان کلیدی: Dichagyris پراکنش، فون، Leucochlaena ردهبندی